

The Bitcoin Macro Investor – August 2024

Cryptoassets recover in July: When will the Fed finally cut rates?





etc-group.com

Your top-down guide to the most important macro themes for Bitcoin & Cryptoassets

ETC Group Research

The ETC Group Research team analyses blockchain datasets, along with macroeconomic and geopolitical issues, to demystify digital asset markets and technologies, creating actionable insights for investors, traders, financial service professionals and crypto enthusiasts.



André Dragosch, PhD

Head of Research

Contacts

research@etc-group.com

For research related inquiries you can reach out to us via email

etc-group.com

Visit site to find more research reports as well as our regular Crypto Minutes.

About ETC Group

ETC Group bridges the gap between digital assets and traditional financial markets by creating institutional-grade exchange traded products that provide access to the digital asset and blockchain ecosystem.

Our team consists of financial services professionals and entrepreneurs, with experience spanning both the worlds of digital assets and regulated markets. Our single goal is to manufacture financial products with integrity that address the concerns many investors have in trading novel asset classes.

As the first German-domiciled Crypto ETP issuer, we launched the world's first centrally cleared bitcoin exchange traded product (ETP) on Deutsche Börse XETRA, the largest ETF trading venue in Europe, and have since been at the forefront of digital asset management innovation. In 2021 Eurex derivatives exchange launched Europe's first bitcoin futures contract based on our physical bitcoin ETC, BTCE. Additionally, we have recently brought to market Europe's first Metaverse ETF, in collaboration with securities firm HANetf.

As a company, our core values are set around customercentric innovation, in order to foster the creation of investment solutions that help meet our clients' financial goals.



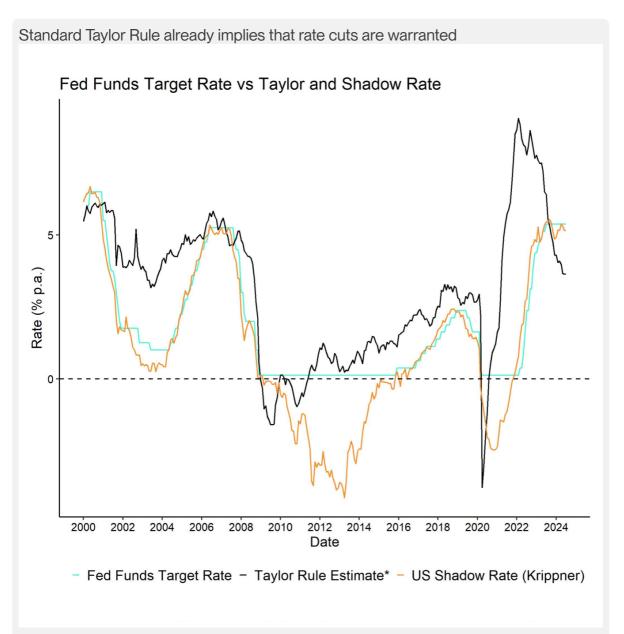
Table of Content

Chart of the Month	2
Performance	3
Macro Environment	8
On-Chain Developments	13
Bottom Line	20
Appendix	21
Cryptoasset Market Overview	21
Cryptoassets & Macroeconomy	24
Cryptoassets & Multiasset Portfolios	26
Cryptoasset Valuations	33
On-Chain Fundamentals	36



The Bitcoin Macro Investor – August 2024 Cryptoassets recover in July: When will the Fed finally cut rates?

Chart of the Month



Source: Bloomberg, ETC Group;

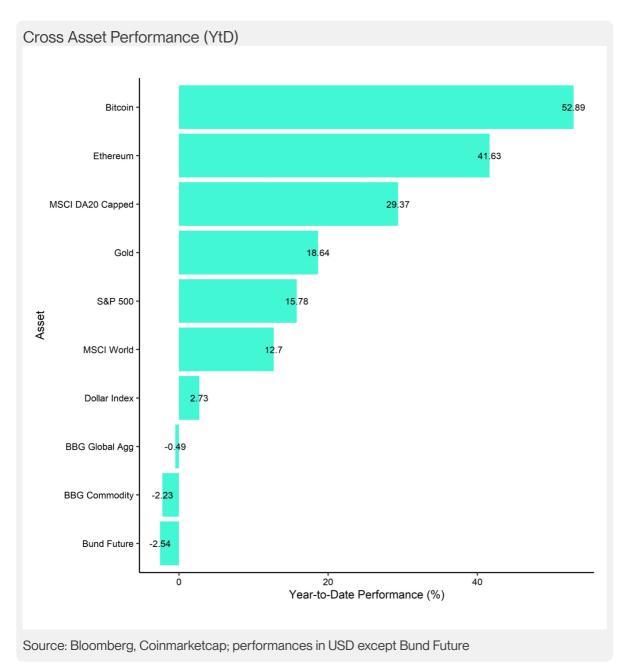
*Taylor Rule uses standard coefficients (0.5) and considers both NAIRU estimate and L&W natural rate estimate

Performance

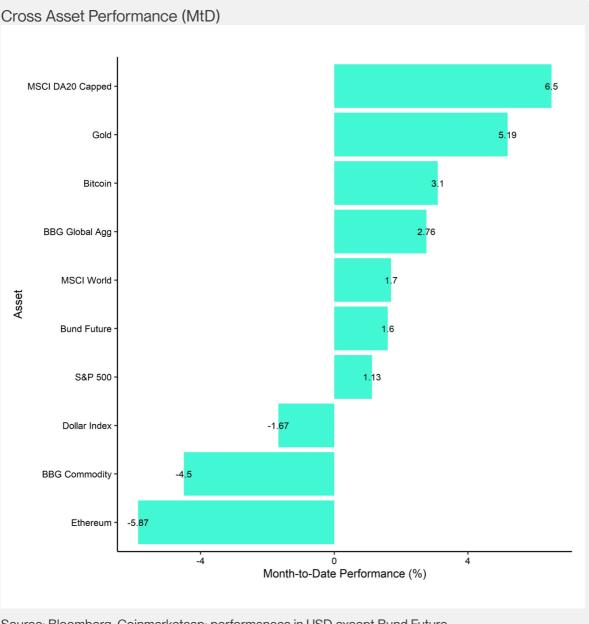
July was characterized by a general recovery in cryptoasset prices from bearish sentiment and oversold levels. The completion of the German government bitcoin sales which coincided with a pronounced BTC miner capitulation and other factors at the beginning of July, formed the basis for a more sustained recovery last month as sellers became increasingly exhausted.

As a result, cryptoassets outperformed traditional assets like equities in July:









Source: Bloomberg, Coinmarketcap; performances in USD except Bund Future

Moreover, Ethereum spot ETFs debuted on the 23 rd of July in the US. Because of aggregate net outflows from these ETFs, Ethereum significantly underperformed Bitcoin in July. However, this was mainly due to large outflows from Grayscale's flagship Ethereum Trust (ETHE) while all other new ETFs saw positive net inflows.

We expect these net outflows from ETHE to gradually decelerate over time like the flow pattern we have observed after the Bitcoin ETF trading launch with outflows from the Grayscale Bitcoin Trust (GBTC). Thus, selling pressure on Ethereum via this channel should gradually recede. In fact, more recent US ETF flow data already suggest that net outflows from ETHE have been decelerating.

Another major event was Trump's speech at the Bitcoin conference in Nashville on the 27 th of July where he amongst other things presented plans to implement Bitcoin as a strategic reserve asset, if elected as president. This led to a short rallye in bitcoin towards 70k USD but the market has given up all gains since this speech implying that a positive speech was largely anticipated.

From a pure performance perspective, a Trump victory still appears to be the preferred election outcome for cryptoasset markets which is also supported by the fact that cryptoasset performances have been positively correlated with Trump's election odds and the fact that large crypto donors mostly supported Trump's campaign so far.

That is one of the reasons why any election promises will be highly dependent on the future development of these election polls/odds. We expect cryptoasset markets to become more sensitive to these election polls/odds as we approach the November 5th election date (and we will also publish a specific research piece on this topic in due course).

On the macro side, another major event was the Crowdstrike incident that led to widespread global IT outages and price corrections in traditional financial markets due to heightened uncertainty. However, Bitcoin and other cryptoassets were buoyed by these developments which led to a short-term performance decoupling between cryptoassets and equities. This performance decoupling has somewhat continued as major equity indices were weighed down by increasing US recession risks as well.

In fact, we see an increasing probability for a performance decoupling between cryptoassets and equities over the coming months, as the lagged positive effects from the Bitcoin Halving and favourable political developments in the US could support cryptoassets regardless of increasing US recession risks.

This is also supported by our quantitative macro model that suggests that the % of bitcoin's performance variation explained by coin-specific factors unrelated to macro has been gradually increasing.

Moreover, although the FOMC left interest rates unchanged during the latest meeting yesterday, we think that there is an increasing probability of Fed rate cuts in September as US economic data like inflation and unemployment will most-likely continue to deteriorate.

A standard Taylor rule already suggests that the Fed is "behind the curve" and that multiple rate cuts are already warranted (**Chart-of-the-month**). This is also reflected in Fed Funds Futures which price a 100% probability for a 25 bps cut in September.

ETC Group

Reductions in interest rates tend to be bullish for scarce assets like Bitcoin since these periods are usually associated with a weakening US Dollar and increasing macro liquidity.

A closer look at our product performances also reveals that cryptoassets have mostly performed positively in July but with a large performance dispersion among cryptoassets due to the underperformance of Ethereum and other altcoins vis-à-vis Bitcoin. That being said, XRP and Solana significantly outperformed both Bitcoin and Ethereum in July:

	Year-to-Date	1 month	3 months	6 months	1 year	3 years	5 years	
ETC Group MSCI Digital Assets Select 20	30.2	6.5	10	36.9	88.7	22.1	-	
ETC Group Physical Bitcoin	55.2	9.1	8.1	51.3	122	53.6	-	
ETC Group Core Bitcoin	-	8.8	8.8	-		-	-	
ETC Group Physical Ethereum	41	-2.8	9.6	41	75.4	30.8	-	
ETC Group Ethereum Staking	-	-2.8	11	-	-	-	-	
ETC Group Physical Solana	67.2	27.3	39.2	75.5	631	-	-	
ETC Group Physical Litecoin	-6.3	-2.1	-10.5	3.6	-24	-52.8		
ETC Group Physical XRP	3.2	36.2	30.2	26.8	-8.6	-		
ETC Group Physical Cardano	-34	2.6	-7.6	-21.5	26.3	-	-	
ETC Group Web 3.0 UCITS ETF	5.3	-1.3	5.9	8.3	15.8	-	-	

ETC Group Product Performance Overview (%)

Source: Bloomberg, ETC Group; Performances in EUR; all information are subject to change; past performance not indicative of future returns; Data as of 2024-07-31

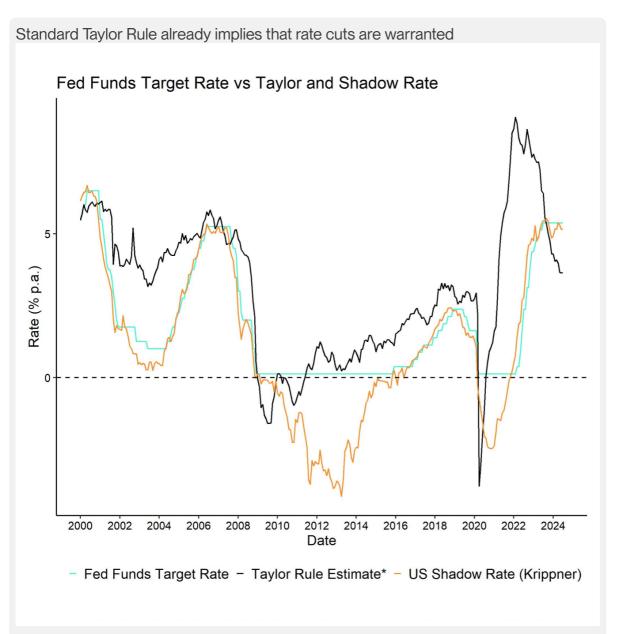
That being said, altcoins generally underperformed Bitcoin in July. Based on our "Altseason Index", only 25% of our tracked altcoins managed to outperform Bitcoin on a monthly basis. Low altcoin outperformance generally tends to be sign of low risk appetite within cryptoasset markets. Performance dispersion among cryptoassets also remains relatively low suggesting that most altcoins tend to be highly correlated with the performance of Bitcoin.

Bottom Line: In July, cryptoassets recovered from oversold levels, with Bitcoin outperforming traditional assets and Ethereum lagging due to large outflows from Grayscale's Ethereum Trust. Political developments and the potential for Fed rate cuts in September could further support Bitcoin, while altcoins generally underperformed, indicating low risk appetite in the crypto market.

Macro Environment

The overall growth outlook in the US has continued to worsen over the past weeks, especially the situation in the housing market. We think that this has generally strengthened the case for even earlier rate cuts by the Fed.

A standard Taylor Rule estimate based on core PCE inflation and the U3 unemployment rate already suggests a Fed Funds Target Rate of only 3.5% compared to a mid-point target rate of 5.125%.



Source: Bloomberg, ETC Group;

*Taylor Rule uses standard coefficients (0.5) and considers both NAIRU estimate and L&W natural rate estimate

ETC Group

So, despite the fact that the FOMC left interest rates unchanged at their latest meeting yesterday, overall economic conditions already warrant rate cuts by the Fed.

In general, we think that economic data will continue to strengthen the case for Fed rate cuts in September.

For one, high-frequency inflation indicators are pointing towards a further deceleration in US inflation rates. At the time of writing, Truflation reports a headline inflation rate of only 1.5% which is significantly lower than the latest official number of 3.0% reported by the US government for June 2024.

Furthermore, leading indicators for the US labour market such as the ISM Manufacturing and Services Employment sub-indices continue to signal worsening labour market conditions. The same observation is echoed by the Labor Market Conditions Index compiled by the Kansas City Fed.

The daily LinkUp 10,000 index which measures job openings at the 10,000 biggest companies in the US also continues to decline. The risk is that quits and layoffs won't be absorbed by current job openings as quickly as at the beginning of the year which could lead to a built-up of unemployed work force, i.e. an increase in the unemployment rate.

This seems to be corroborated by the fact that initial unemployment claims – another leading indicator for US unemployment – has been trending higher since the beginning of the year. Unemployment claims have increased to 240k, up from 190k at the beginning of the year.

At the time of writing, the Fed Funds Futures market prices a 100% probability of a 25 bps reduction in the Fed Funds Target Rate.

The probability for cuts has recently increased due to the recent stock market woes and has also been bolstered by increasingly dovish forward guidance from Fed officials. Fed chairman Powell himself yesterday suggested that a reduction in the Fed's policy rate could be on the table as soon as the next meeting in September.

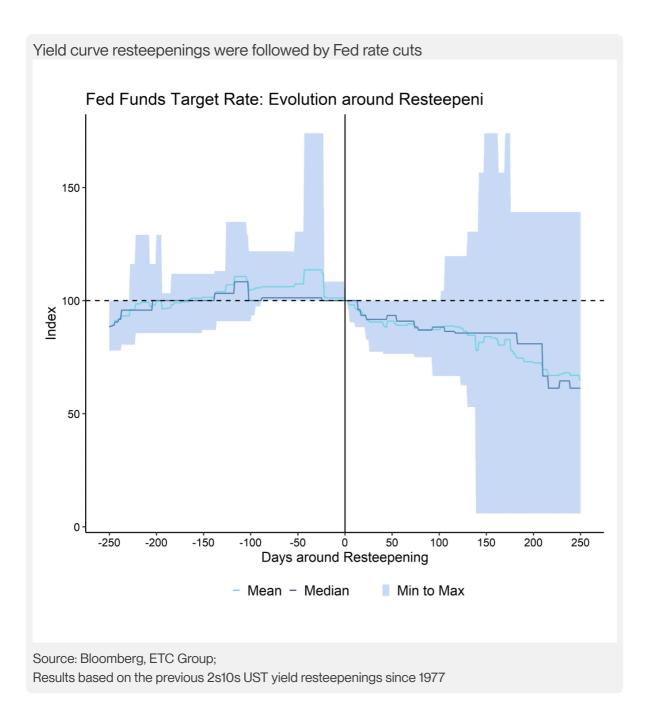
This is also reflected in the recent re-steepening of the US yield curve. At the time of writing, the US yield curve in terms of the 2s10s term spread is just 22 bps away from becoming positive again.

The reason why that is relevant is that the US yield curve tends to steepen in anticipation of Fed rate cuts.

This tends to be bullish for Bitcoin and cryptoassets since Fed rate cuts are synonymous with an increase in macro liquidity as outlined in our previous report on the turning liquidity tide.

In this context, the re-steepening of the US yield curve tends to be a clear signal for imminent Fed rate cuts.

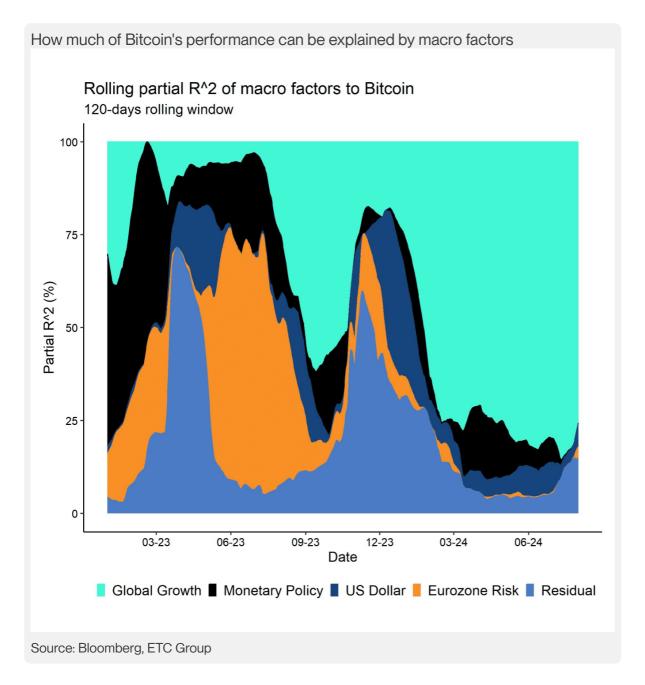
This is also shown in the following chart which shows the evolution of the Fed Funds Target Rate around historical re-steepenings of the US Treasury 2s10s term spread since 1977:



The issue is that this resteepening tends to coincide with a sharp deterioration in labour market conditions and economic growth and ultimately signals the start of the recession.

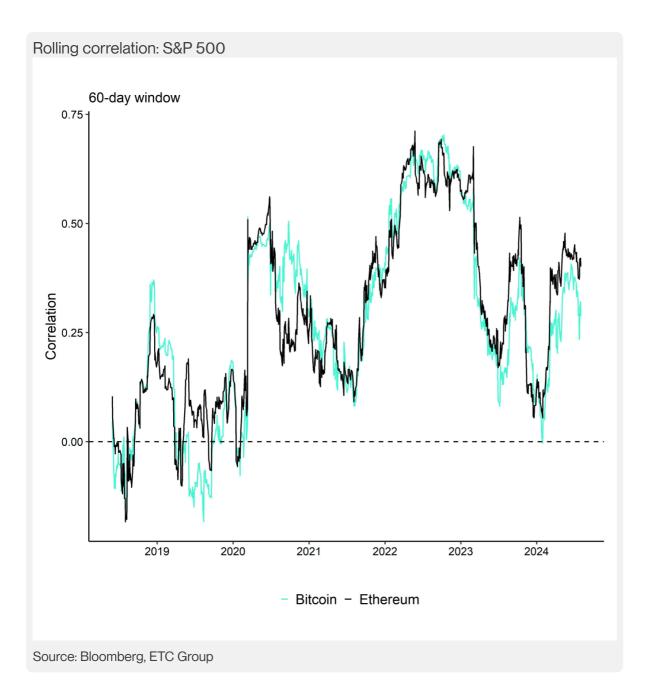
From a pure quantitative perspective Bitcoin continues to be dominated by changes in global growth expectations. So, we still expect this deterioration in US and global growth expectations to be net negative for Bitcoin in the short term.

The good news is that residual/unexplained factors have been increasing in statistical relevance for Bitcoin more recently as evidenced by the increase in the residual variable in our macro factor regression:



This implies an increasing potential for performance decoupling between Bitcoin and traditional financial assets that could be more affected by this likely deterioration in global growth expectations.

This observation is also supported by the recent decline in correlations between major cryptoassets and the S&P 500:



The recent decline in correlations is mostly due to the global IT outages related to the erroneous Crowdstrike software update that pressured traditional assets and buoyed decentralised cryptoassets like Bitcoin as reported here.



In this context, we think that Bitcoin could serve as a pristine hedge against an increase in geopolitical risks as analysed in one of our latest reports.

In any case, we still expect that a further repricing of global growth expectations to the downside could be a short-term headwind for Bitcoin and cryptoassets but also see an increasingly strong tailwind from the ensuing turnaround in Fed monetary policy.

Investors should watch for a resteepening of the US yield curve for an early signal of imminent Fed rate cuts.

Another very important development was the Bitcoin conference in Nashville over the past weekend, that saw major announcements by US politicians.

Presidential candidate Trump delivered a pro-Bitcoin speech on Saturday at the world's largest Bitcoin conference in Nashville where he amongst other things announced plans to add Bitcoin as a strategic reserve asset, if elected as president.

This was echoed by Wyoming senator Cynthia Lummis who officially presented the "Bitcoin Reserve Bill" to live conference participants as well.

Trump made many other very positive promises as outlined in our latest weekly report here.

The fact that influential politicians are actively catering to cryptoasset investors is probably just a symptom of the fact that cryptoasset adoption rates in the US but also globally have reached a critical mass as highlighted in one of our recent reports.

In fact, we might witness what is commonly referred to as "Hyperbitcoinization" over the coming years since US adoption rates are already at the inflection point from "early adopters" to the "early majority" where adoption starts to accelerate.

The latest announcement by a second state pension fund (of Jersey City) to include Bitcoin in its long-term strategic asset allocation speaks volumes in this regard.

<u>Bottom Line</u>: The deteriorating US economic conditions, particularly in the housing market, and worsening labor market indicators support the case for the Fed to cut rates soon, likely by September. Despite short-term headwinds for Bitcoin due to declining global growth expectations, positive political developments and reduced correlation with traditional assets suggest a potential for Bitcoin to serve as a hedge and benefit from anticipated Fed rate cuts.

On-Chain Developments



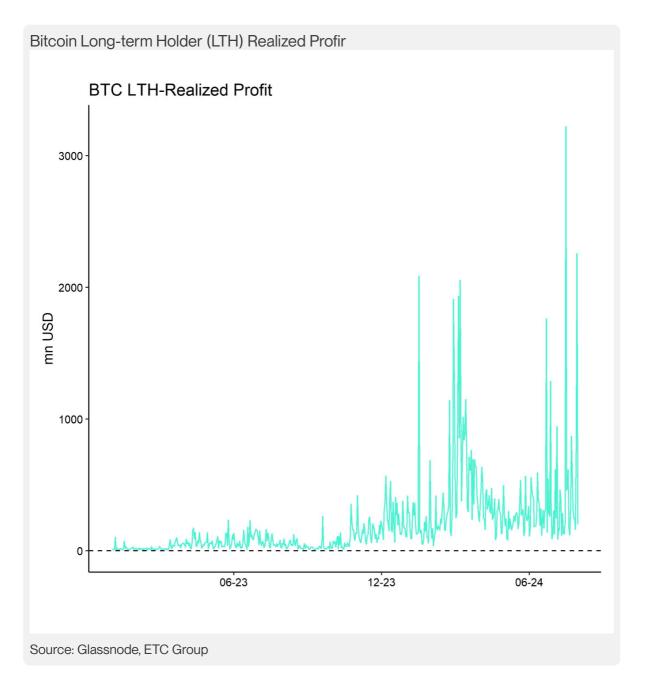
July can generally be described as a month that saw increasing seller exhaustion with subsequent recovery. Most notably, the German government completed its sales of around 50k BTC which coincidentally marked the point of max selling pressure at the beginning of July.

There was generally wide-spread capitulation as outlined here which made a tactical bottom in price very likely.

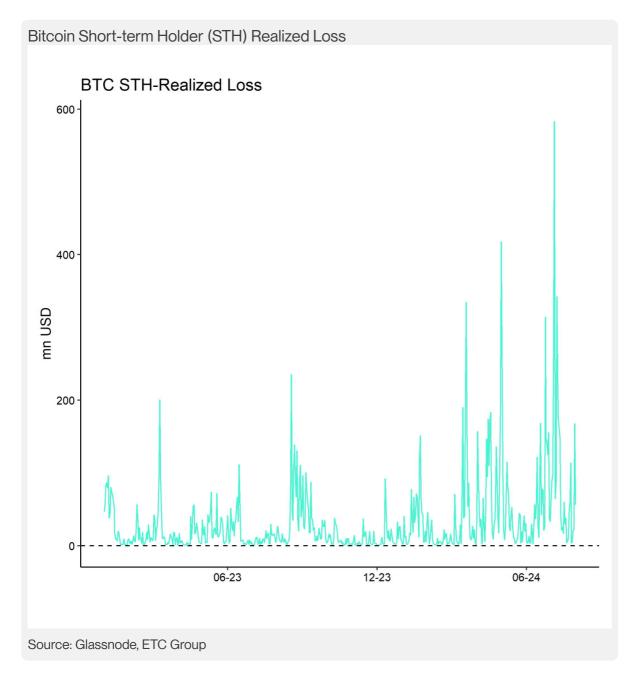
In general, both long-term holder (LTH) profit-taking as well as short-term realized losses have declined significantly since the beginning of July.

The spike in LTH realized profits was largely due to German government sales while the spike in STH realized losses was largely due to a capitulation by whales which exacerbated the sell-off in July but also established the basis for a more sustainable tactical bottom.









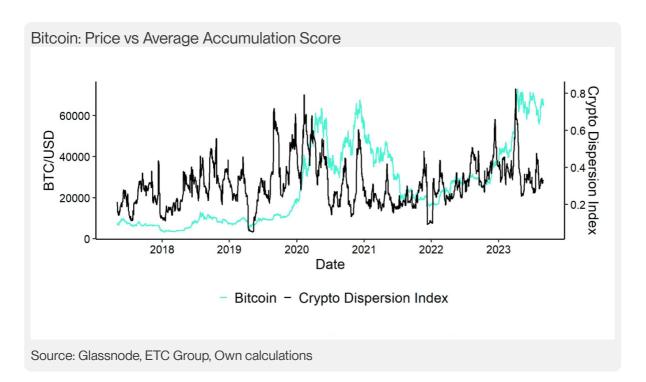
Note that short-term holders (long-term holders) in this context are defined as network entities that hold Bitcoin for less (more) than 155 days based on the methodology by Glassnode.

Since then, we have seen a gradual return in risk appetite as evidenced by increasing global Bitcoin ETP flows and an increasing market beta of global crypto hedge funds as mentioned in one of our recent weekly reports.

Other large long-term holders such as the Mt Gox trustee also redistributed their bitcoins to the original creditors in July but with little market impact so far which is a positive sign.



That being said, average accumulation activity across all wallet cohorts have been mediocre at best but there are early signs of a renewed increase in accumulation, led by very large (+100k BTC) and mid-sized wallet cohorts.



Meanwhile, some selling pressure in July also emanated from BTC miners who sold approximately 125% of their mined supply during the month of July, i.e. sold into their BTC reserves as well. However, this was also due to the fact that blocks were mined significantly faster than 10 minutes which led to a sharp upward difficulty adjustment as well.

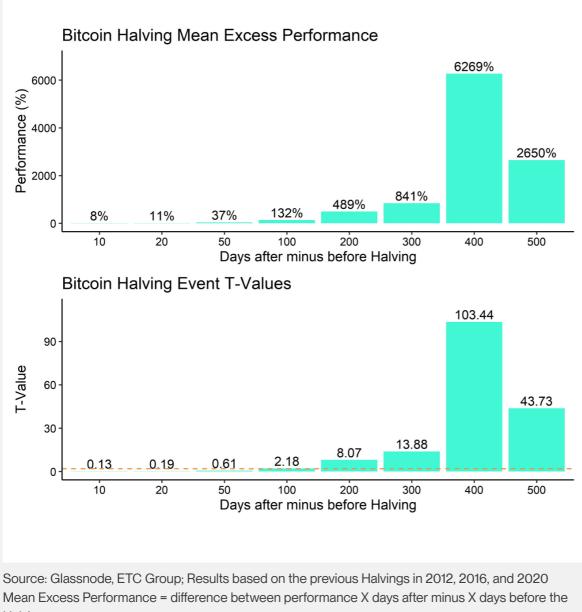
On the bright side, the aggregate Bitcoin hash rate has reached a new all-time high in July, implying decreasing economic pressure on BTC miners. The hash ribbon indicator has also flashed a positive signal in mid-July. Therefore, we expect selling pressure by BTC miners also to decrease over the coming months which should provide an additional tailwind for Bitcoin.

In this context, it is also important to highlight that we have just passed 100 days after the Halving event that happened on the 20 th of April 2024.

Based on one of our previous analyses, we expect the Having effect now to become increasingly important for Bitcoin's performance over the next 300 days (until around May 2025), i.e. 400 days after the original Halving event.



Is the Bitcoin Halving priced in? History suggests it isn't...



Halving

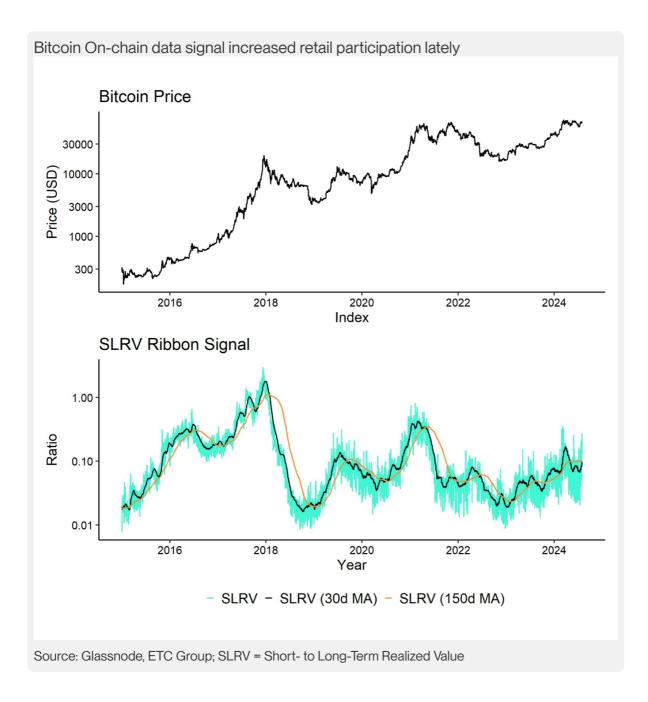
Orange dashed line denotes 95% level of confidence

We think that the recent announcement by Trump and other politicians could serve as a powerful catalyst to support the fundamental tailwind induced by the Bitcoin Halving.

A renewed increase in retail participation would be an important signal for a sustainable continuation of the bull cycle. The latest political developments could actually induce a return of broader retail participation.



In fact, the SLRV Ribbons signal that retail participation seems to have increased lately. SLRV ratio measures the ratio between short- to long-term realized value, i.e. the value transacted by short-term holders (24h holding period) and long-term holders (6-12 months holding period).



An increase in this ratio implies an increasing share of short-term transactional value and capital invested which is a sign of retail participation. We think that this is a necessary condition for a sustained bull cycle and the recent announcements by Trump and others could serve as an important harbinger for that. In fact, we have seen a pick-up in Google search queries for "bitcoin" around Trump's speech at the Bitcoin conference which indicates increasing retail interest in the subject.

Another positive sign is the fact that the market seems to have digested a large part of the "legacy supply" overhang (GBTC outflows, Mt Gox distribution, government entity sales, BTC miner distribution) with positive market implications in terms of declining selling pressure from these entities.

In this context, BTC miners seem to have digested the majority of the Halving induced decline in revenues that led to a decline in hash rate. The overall Bitcoin hash rate has recently reclaimed new all-time highs which signals that Bitcoin miners on aggregate are less under pressure from an economic perspective. The hash ribbon signal presented in last month's report has also flashed a positive signal again.

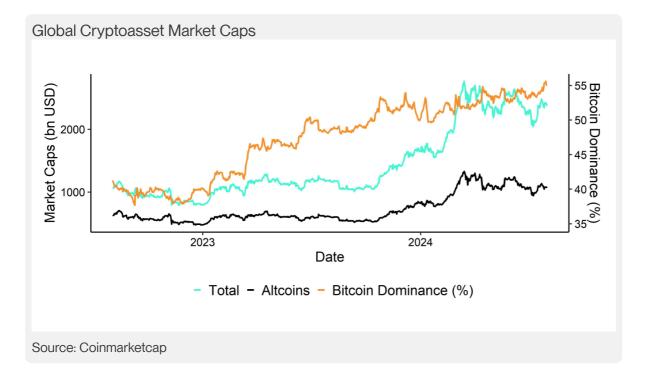
Bottom Line: July saw increased seller exhaustion and recovery in Bitcoin, marked by the German government's sale of 50k BTC, which led to widespread capitulation and a tactical price bottom. Improved market conditions, evidenced by increased Bitcoin ETP flows and a record-high Bitcoin hash rate, combined with political support, suggest a potential for renewed retail participation and a sustained bull cycle, bolstered by the Bitcoin Halving event's anticipated positive impact over the next year.

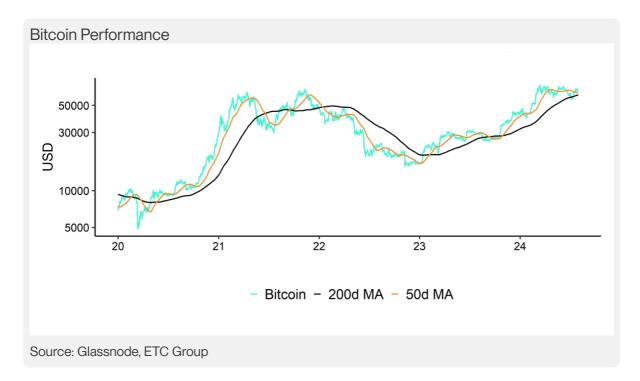
Bottom Line

- Performance: In July, cryptoassets rebounded from oversold levels, with Bitcoin outperforming traditional assets amid potential Fed rate cuts, while Ethereum underperformed due to Grayscale outflows.
- Macro: Worsening US economic and labor market conditions support imminent Fed rate cuts, which, despite short-term challenges for Bitcoin, could ultimately benefit it due to positive political developments and reduced correlation with traditional assets.
- On-Chain: July saw a tactical Bitcoin price bottom due to seller exhaustion, improved market conditions, and political support, suggesting potential for renewed retail participation and a sustained bull cycle, bolstered by the positive impact of the Bitcoin Halving event.

Appendix

Cryptoasset Market Overview

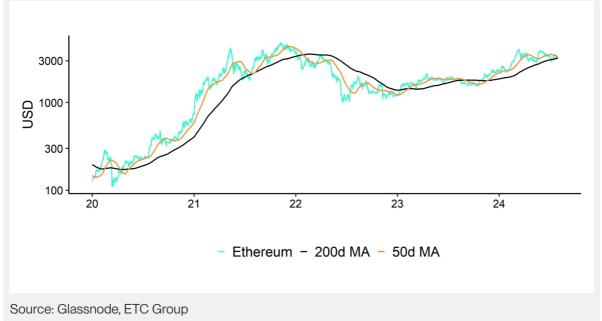


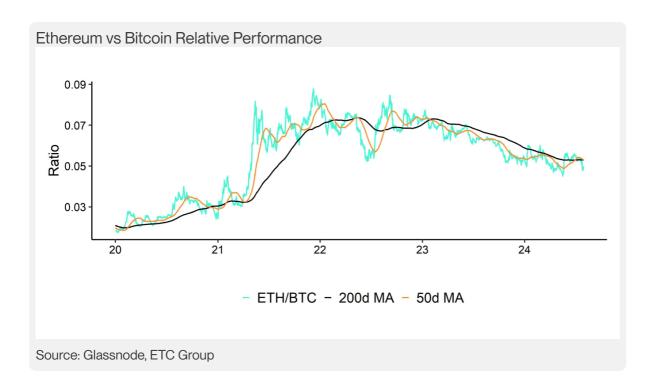




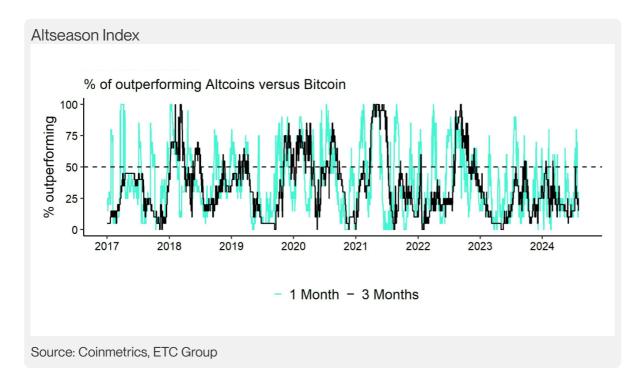


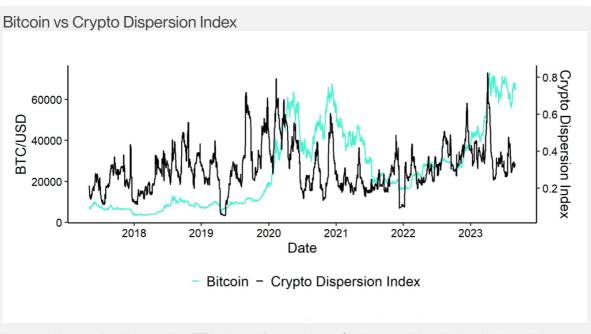








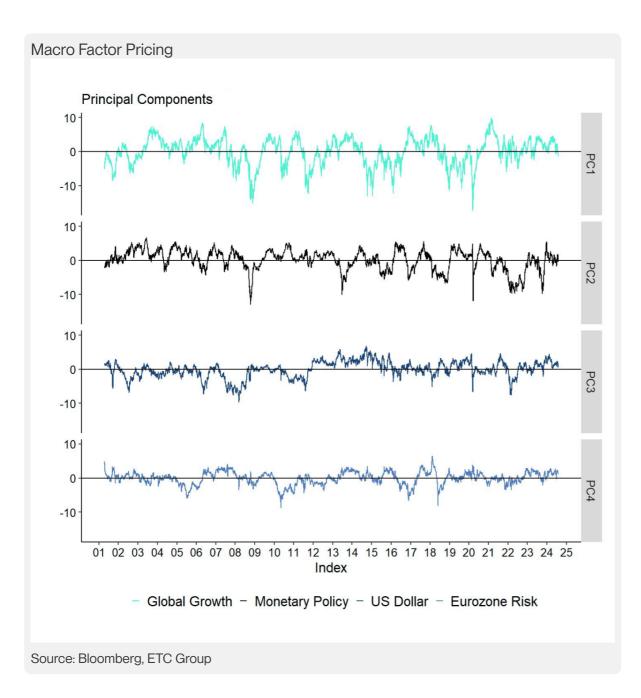




Source: Glassnode, Coinmetrics, ETC Group; Despersion = (1 - Average Altcoin Correlation with Bitcoin)

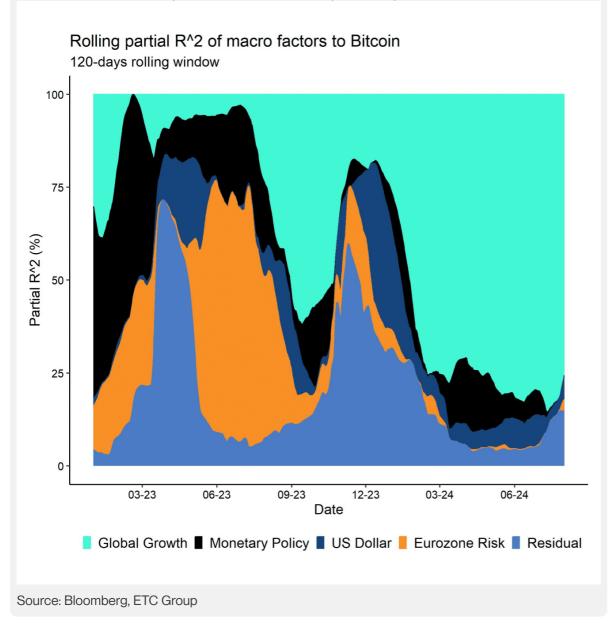


Cryptoassets & Macroeconomy



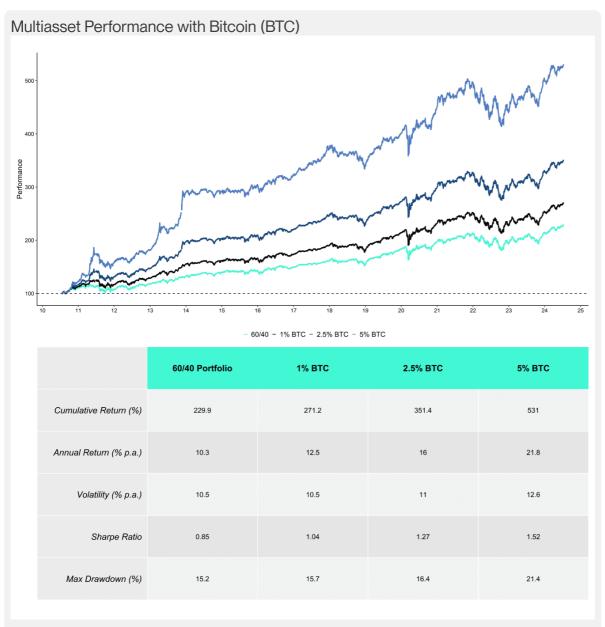


How much of Bitcoin's performance can be explained by macro factors?



ETC Group

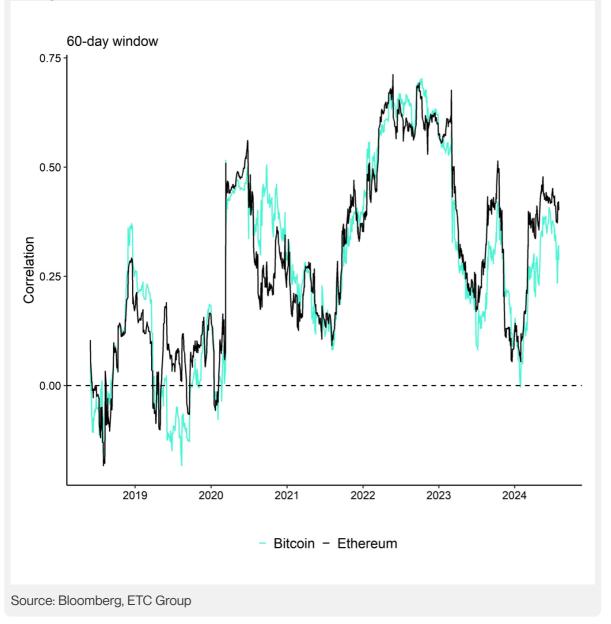
Cryptoassets & Multiasset Portfolios



Source: Bloomberg, ETC Group; Monthly rebalancing; Sharpe Ratio was calculated with 3M USD Cash Index as assumed risk-free rate; BTC allocation is taken out of equity allocation of 60%, bond allocation remains at 40%; Past performance not indicative of future returns.

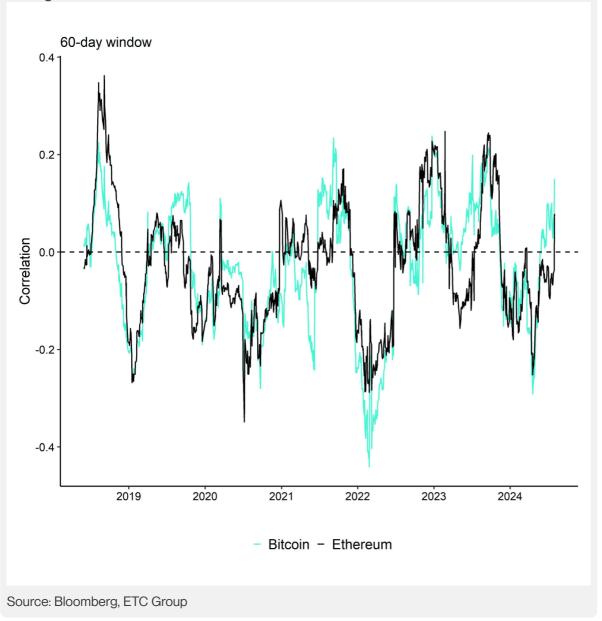


Rolling correlation: S&P 500



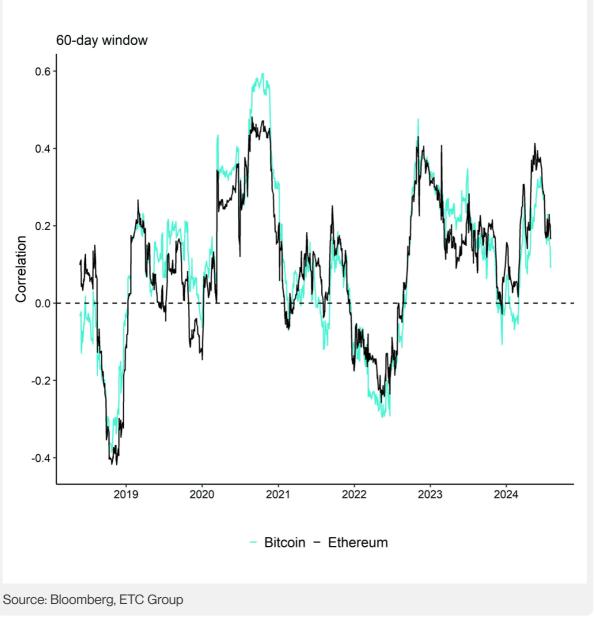


Rolling correlation: Bund Future

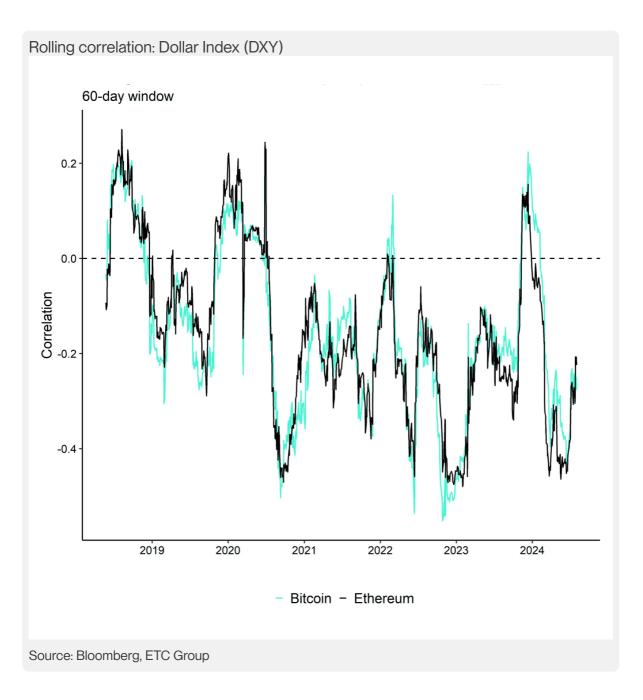










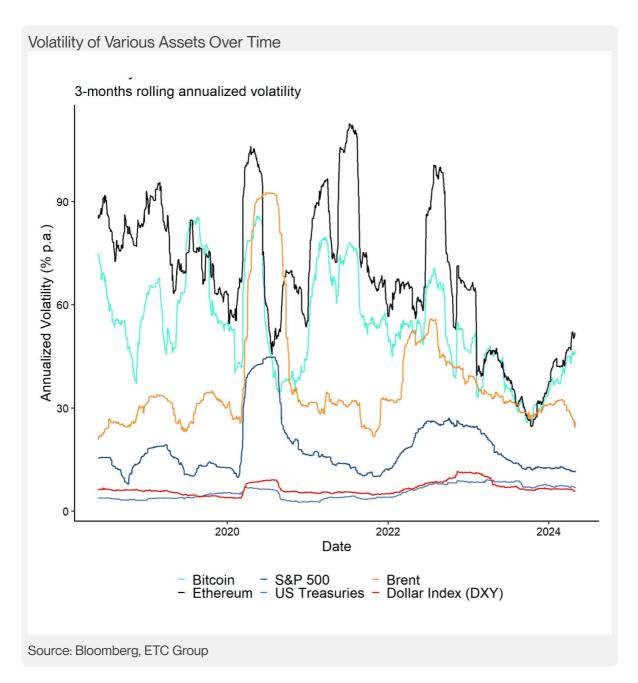


Cross Asset Correlation Matrix

						I					
MSCI World	1	0.97	0.28	-0.05	0.17	0.43	-0.4	0.31	0.11	0.33	
S&P 500 -	0.97	1	0.2	-0.04	0.11	0.38	-0.31	0.28	0.1	0.31	
BBG Global Agg -	0.28	0.2	1	0.54	0.54	0.17	-0.72	0.16	0.09	0.15	
Bund Future	-0.05	-0.04	0.54	1	0.19	-0.1	0.02	0.07	0.05	0.03	
Gold -	0.17	0.11	0.54	0.19	1	0.41	-0.5	0.16	0.09	0.15	
BBG Commodity	0.43	0.38	0.17	-0.1	0.41	1	-0.34	0.18	0.09	0.21	
Dollar Index -	-0.4	-0.31	-0.72	0.02	-0.5	-0.34	1	-0.18	-0.08	-0.23	
MSCI DA20 Capped	0.31	0.28	0.16	0.07	0.16	0.18	-0.18	1	0.87	0.9	
Bitcoin -	0.11	0.1	0.09	0.05	0.09	0.09	-0.08	0.87	1	0.8	
Ethereum	0.33	0.31	0.15	0.03	0.15	0.21	-0.23	0.9	0.8	1	
	MSCI World	S&P 500	BBG Global Agg	Bund Future	Gold	BBG Commodity -	Dollar Index	MSCI DA20 Capped	Bitcoin	Ethereum	

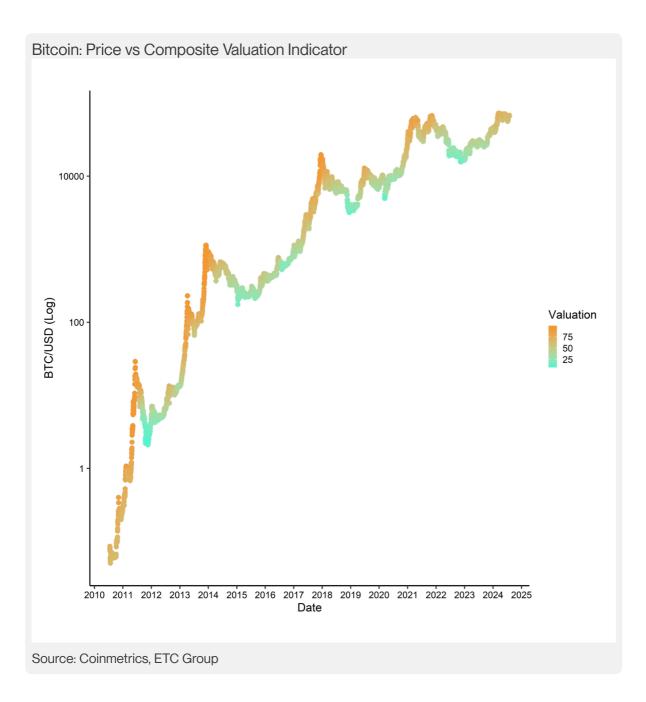
Source: Correlations of weekly returns; Source: Bloomberg, ETC Group earliest data start: 2011-01-03; data as of 2024-08-01







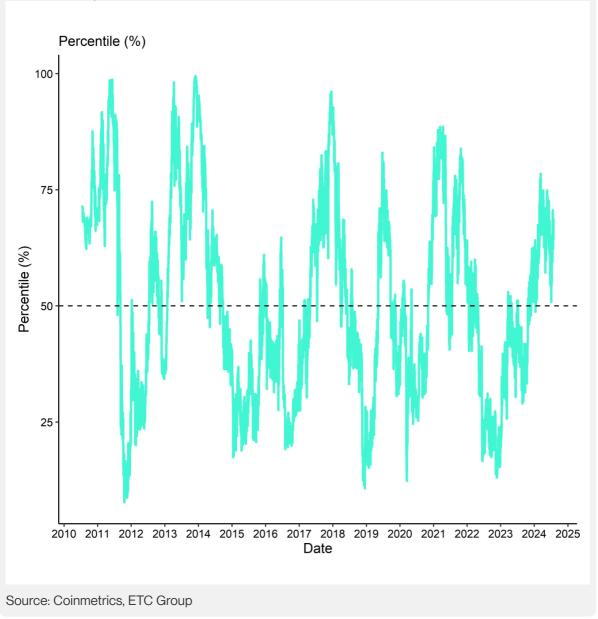
Cryptoasset Valuations



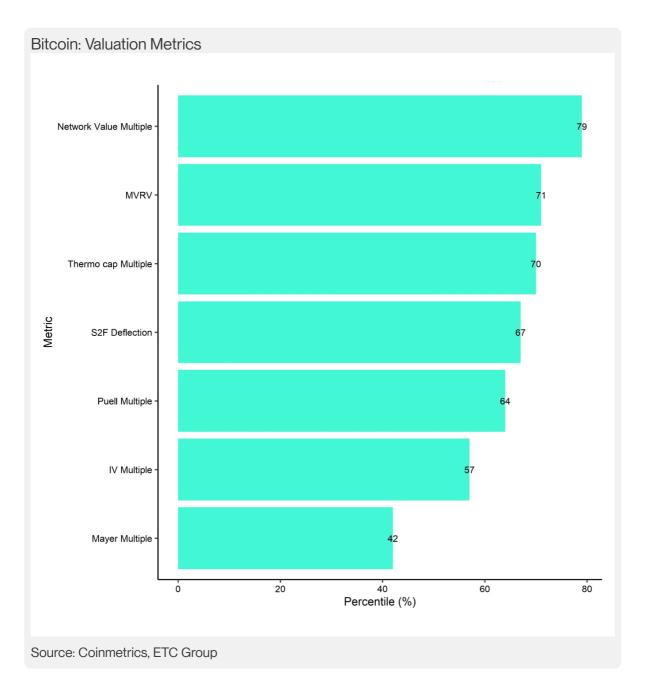




Bitcoin: Composite Valuation Indicator

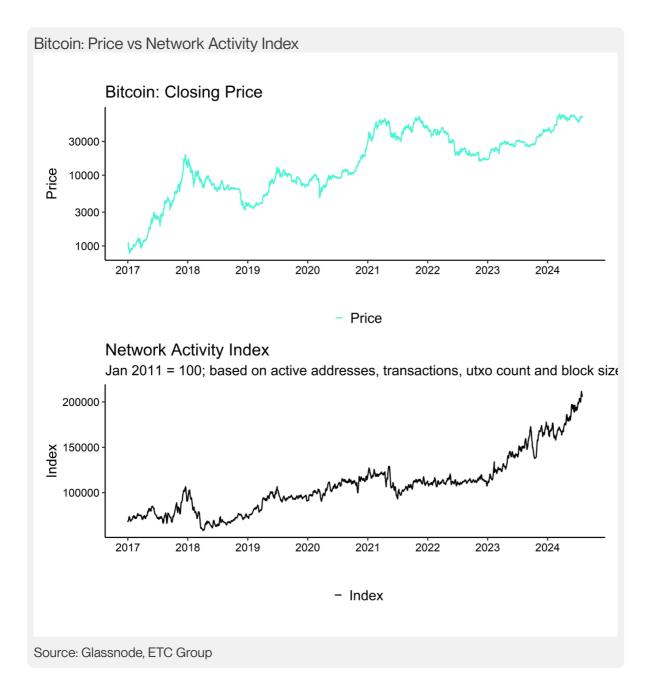


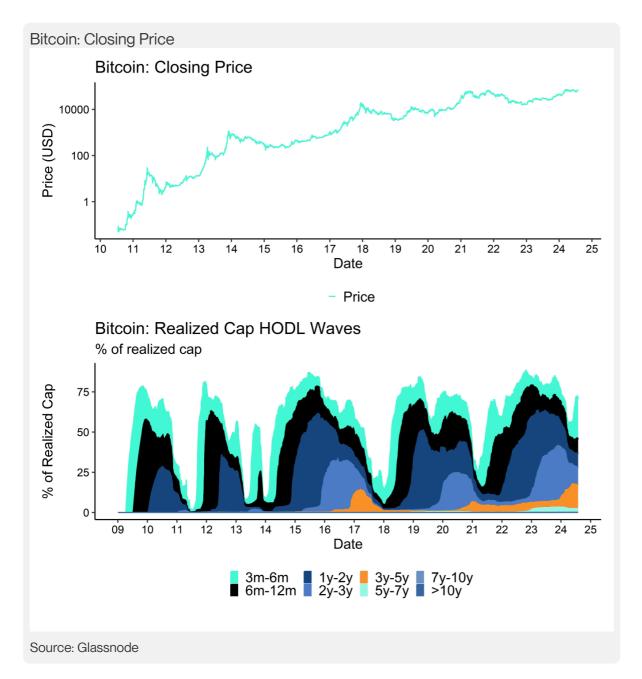


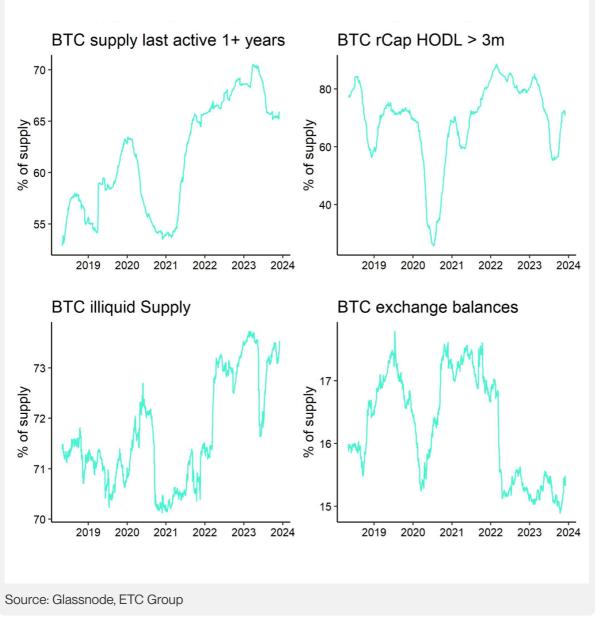




On-Chain Fundamentals





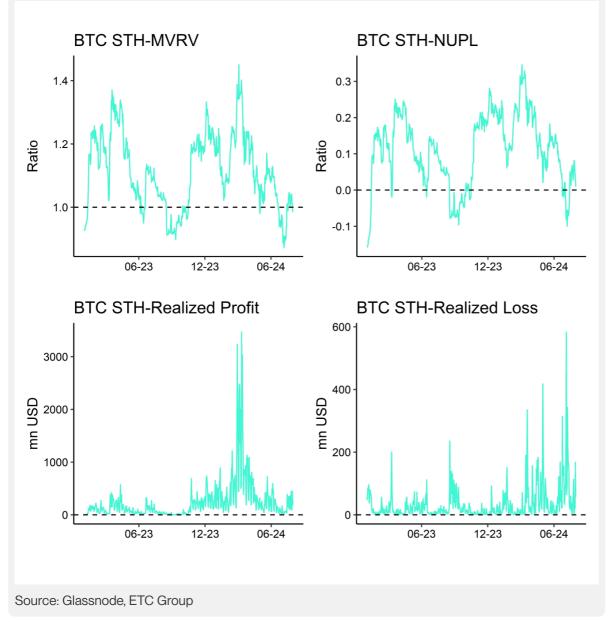


Bitcoin's supply scarcity is more pronounsed that during the last cycle

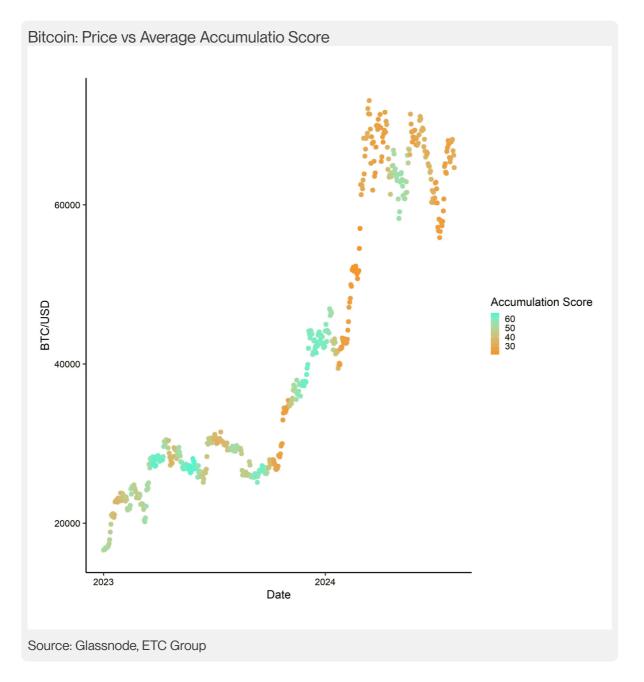


Bitcoin Long-term Holder (LTH) Dashboard **BTC LTH-MVRV BTC LTH-NUPL** 4 -0.6 3 Ratio Ratio 2 0.2 0.0 1 06-23 06-23 12-23 06-24 12-23 06-24 **BTC LTH-Realized Profit BTC LTH-Realized Loss** 600 3000 400 mn USD 2000 mn USD 200 1000 0 0 06-23 12-23 06-24 06-23 12-23 06-24 Source: Glassnode, ETC Group



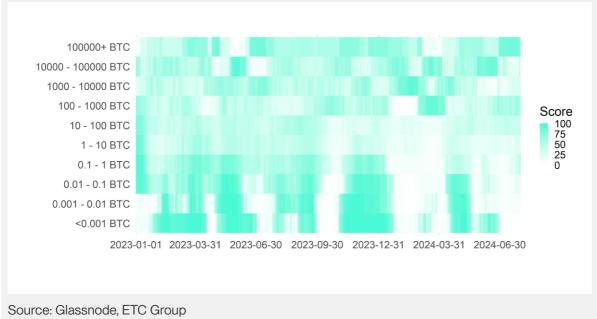




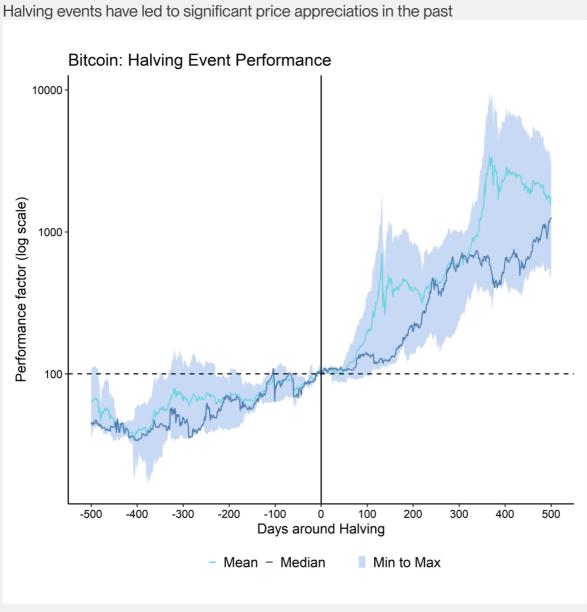




Bitcoin Accumulation Score

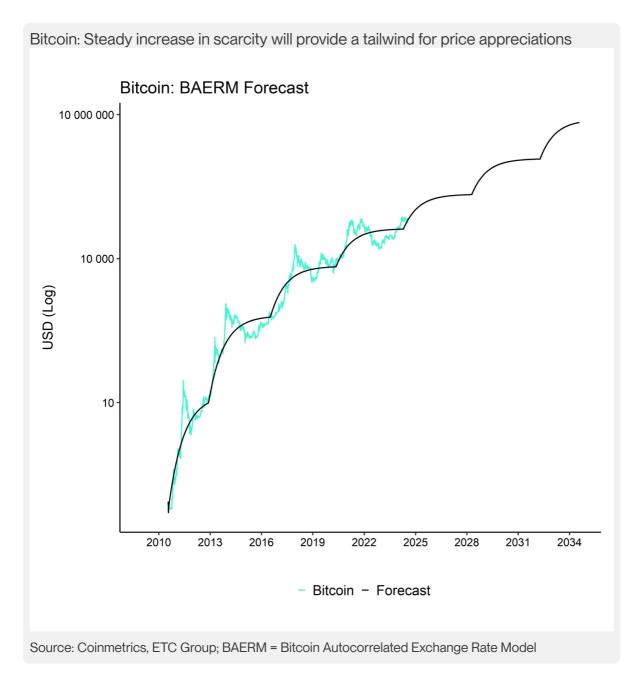






Source: Glassnode, ETC Group; Results based on the previous Halvings in 2012, 2016, and 2020







Important Information

The information provided in this report is for informative purposes only and does not constitute investment advice, a recommendation or solicitation to conclude a transaction. This document (which may be in the form of a research report, marketing brochure, press release, social media post, blog post, broadcast communication or similar instrument — we refer to this category of communications generally as a "document" for purposes of this disclaimer) is issued by ETC Issuance GmbH (the "issuer"), a limited company incorporated under the laws of Germany, having its corporate domicile in Frankfurt, Germany. This document has been prepared in accordance with applicable laws and regulations (including those relating to financial promotions). If you are considering investing in any securities issued by ETC Group, including any securities described in this document, you should check with your broker or bank that securities issued by ETC Group are available in your jurisdiction and suitable for your investment profile.

Exchange-traded commodities/cryptocurrencies, or ETPs, are a highly volatile asset and performance is unpredictable. Past performance is not a reliable indicator of future performance. The market price of ETPs will vary and they do not offer a fixed income. The value of any investment in ETPs may be affected by exchange rate and underlying price movements. This document may contain forward-looking statements including statements regarding ETC Group's belief or current expectations with regards to the performance of certain asset classes. Forward-looking statements are subject to certain risks, uncertainties and assumptions, and there can be no assurance that such statements will be accurate and actual results could differ materially. Therefore, you must not place undue reliance on forward-looking statements. This document does not constitute investment advice nor an offer for sale nor a solicitation of an offer to buy any product or make any investment. An investment in an ETC that is linked to cryptocurrency, such as those offered by ETC Group, is dependent on the performance of the underlying cryptocurrency, less costs, but it is not expected to match that performance precisely. ETPs involve numerous risks including, among others, general market risks relating to underlying adverse price movements and currency, liquidity, operational, legal and regulatory risks.

ETC Issuance GmbH, incorporated under the laws of Germany, is the issuer of any securities described in this document, under the base prospectus dated 21 November 2023, supplemented from time to time, and approved by BaFin.

Any decision to invest in securities offered by ETC Group (including products and amounts) should take into consideration your specific circumstances after seeking independent investment, tax and legal advice. You should also read the latest version of the prospectus and/or base prospectus before investing and in particular, refer to the section entitled 'Risk Factors' for further details of risks associated with an investment. These prospectuses and other documents are available under the "Resources" section at etogroup.com. When visiting this website, you will need to self-certify as to your jurisdiction and investor type in order to access these documents, and in so doing you may be subject to other disclaimers and important information.

IF YOU ARE IN THE UK, US, OR CANADA

Information contained in this document is not, and under no circumstances is to be construed as, an advertisement or any other step in furtherance of a public offering in the United States or Canada, or www.etc-group.com any state, province or territory thereof, where neither the issuer nor its products are authorised or registered for distribution or sale and where no prospectus of the issuer has been filed with any securities regulator. Neither this document nor information in it should be taken, transmitted or distributed (directly or indirectly) into the United States.

This document does not constitute an invitation or inducement to engage in investment activity. In the UK, this document is provided for information purposes and directed only at investment professionals (as defined under the Financial Services and Markets Act 200 (Financial Promotion) Order 2005 as amended from time to time). It is not intended for use by, or directed at, retail customers or any person who does not have professional experience in matters relating to investments. Neither the Issuer nor its products are authorised or regulated by the Financial Conduct Authority.

PUBLICATIONS & SOCIAL MEDIA DISCLOSURE

Social media posts (including, but not limited to, LinkedIn and Twitter) of ETC Group and its subsidiaries ("Social Media") are not, and should not be considered to be recommendations, solicitations or offers by ETC Group or its affiliates to buy or sell any securities, futures, options or other financial instruments or other assets or provide any investment advice or service. ETC Group makes all reasonable efforts to ensure that the information contained on social media is accurate and reliable; however, errors sometimes occur. You should note that the materials on social media are provided "as is" without any express or implied warranties. ETC Group does not warrant or represent that the materials on social media are accurate, valid, timely or complete.

RISKS OF CRYPTOCURRENCIES

Cryptocurrencies are highly volatile assets and are known for their extreme fluctuations in prices. While there is potential for significant gains, you are at risk of losing parts or your entire capital invested. The value of the ETCs is affected by the price of its underlying cryptocurrency. The price of cryptocurrencies can fluctuate widely and, for example, may be impacted by global and regional political, economic or financial events, regulatory events or statements by regulators, investment trading, hedging or other activities by a wide range of market participants, forks in underlying protocols, disruptions to the infrastructure or means by which crypto assets are produced, distributed, stored and traded. The price of applicable regulatory standards create the potential for market abuse and could lead to high price volatility. Amounts received by Bondholders (i) upon redemption of the Bonds in USD, in cases where Bondholders are prevented from receiving cryptocurrency and available liquidity.

For a detailed overview of risks associated with cryptocurrencies and specifically associated with the ETCs, please refer to the prospectus and base prospectus available at the issuer's website at www.etc-group.com